Rainbow Words

First, write your spelling words in pencil.
Then, use different coloured crayons to write your words 5 times by either tracing over the word each time or by writing them next to each other.



Pyramid Writing

Pyramid write your spelling words.

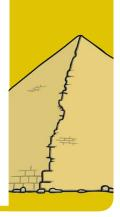
Try to write them neatly!

Example:

SO

som

some



twinkl coul



Write out your spelling words in alphabetical order.



Fancy Letters

Write out each of your spelling words using fancy writing. Your letters could be curly or dotty.

twinkl.co.uk

twinkl co.

Silly Sentences

Write silly sentences with a spelling word in each sentence. Underline your spelling words.

Example:

My cat wears a yellow hat when she goes dancing.

cat wears a yell at when she goes cing. My cat we goes dancing. Not wears a yellow at when she goes dancing. Not wears a yellow at when she goes cing. My cat we goes dancing. Not when she goes cing. My cat we yellow hat when goes dancing. Not wears a yellow hat when goes dancing. Not wears a yellow hat when goes dancing. Not wears a yellow

Backwards Words

Write out your spelling words forwards and then backwards.

Example:

home emoh



twinkl.co.uk






Write each word across and down, sharing the same first letter.

Example: when





Bubble Words

Write your spelling words in bubble letters.

After you have written them, you can colour them in with crayons.

twinkl.co.u

inkl on uk

Headlines

Cut letters out of newspapers and magazines to spell out your words. Stick them down to a piece of paper.



Curly Words

Firstly, write your spelling words out in normal letters. Then, write them again in curly letters!



twinkl.co.uk



Tell a Story

Write a story using all of your spelling words. Make sure you underline your spelling words.



Three Times

Write each of your spelling words three times using a different coloured crayon or pen each time.

Acrostic Poem

Choose one of your spelling words.
Write an acrostic poem using that word.
Illustrate your poem.

Example: sun

Summer is here Under the rays New flowers grow



Blue Vowels

Write each of your spelling words.

Trace the vowels in your words with a blue coloured pencil.

Vowels: a e i o u



twinkl.co.uk

twinki.co.uk

Spelling Shapes

Count your spelling words. Draw one shape for each word. Now, write a spelling word in each of the shapes.


Example:







winkl.co.uk



Upper and Lower

Write each of your spelling words two times. First, write each word in upper case letters. Then, write each word in lower case letters.

twinkl.co.u

3D Words

Make your spelling words out of playdough or clay.



Connect the Dots

Write your spelling words using dots. Connect the dots you've drawn by tracing over them with a coloured pencil.


twinkl.co.uk

winkl.co.uk



Spelling Flowers

Draw a big flower. Write each of your spelling words on one of the petals.



Air Write

Write your spelling words in the air with your finger. Ask someone to read your words as you write. You could also ask someone to air write while you read the word!

twinkl.co.ul

twinkl.co.

Foam Letters

Write your spelling words in cream or foam.



Magnetic Letters

Use your magnetic letters to write your spelling words.



winkl.co.uk